

Chapter 11: "Climate threshold at the Eocene-Oligocene transition: Antarctic ice sheet influence on ocean circulation" (K. Miller, J.D. Wright, M.E. Katz, B.S. Wade, J.V. Browning, B.S. Cramer, and Y. Rosenthal) in SPE452: The Late Eocene Earth—Hothouse, Icehouse, and Impacts (C. Koeberl and A. Montanari)

This PDF file is subject to the following conditions and restrictions:

Copyright © 2009, The Geological Society of America, Inc. (GSA). All rights reserved. Copyright not claimed on content prepared wholly by U.S. government employees within scope of their employment. Individual scientists are hereby granted permission, without fees or further requests to GSA, to use a single figure, a single table, and/or a brief paragraph of text in other subsequent works and to make unlimited copies for noncommercial use in classrooms to further education and science. For any other use, contact Copyright Permissions, GSA, P.O. Box 9140, Boulder, CO 80301-9140, USA, fax 303-357-1073, editing@geosociety.org. GSA provides this and other forums for the presentation of diverse opinions and positions by scientists worldwide, regardless of their race, citizenship, gender, religion, or political viewpoint. Opinions presented in this publication do not reflect official positions of the Society.

This PDF file may not be posted on the Internet.

The Geological Society of America Special Paper 452 2009

Climate threshold at the Eocene-Oligocene transition: Antarctic ice sheet influence on ocean circulation

Kenneth G. Miller

James D. Wright

Department of Earth and Planetary Sciences, Rutgers University, Piscataway, New Jersey 08854, USA

Miriam E. Katz

Department of Earth and Environmental Sciences, Rensselaer Polytechnic Institute, Troy, New York 12180, USA

Bridget S. Wade

Department of Geology & Geophysics, Texas A&M University, College Station, Texas 77840, USA

James V. Browning Benjamin S. Cramer

Department of Earth and Planetary Sciences, Rutgers University, Piscataway, New Jersey 08854, USA

Yair Rosenthal

Institute of Marine & Coastal Sciences and Department of Earth and Planetary Sciences, Rutgers University, New Brunswick, New Jersey 08901, USA

ABSTRACT

We present an overview of the Eocene-Oligocene transition from a marine perspective and posit that growth of a continent-scale Antarctic ice sheet $(25 \times 10^6 \text{ km}^3)$ was a primary cause of a dramatic reorganization of ocean circulation and chemistry. The Eocene-Oligocene transition (EOT) was the culmination of long-term (10⁷ yr scale) CO, drawdown and related cooling that triggered a 0.5%-0.9% transient precursor benthic foraminiferal δ^{18} O increase at 33.80 Ma (EOT-1), a 0.8% δ^{18} O increase at 33.63 Ma (EOT-2), and a 1.0% δ^{18} O increase at 33.55 Ma (oxygen isotope event Oi-1). We show that a small (~25 m) sea-level lowering was associated with the precursor EOT-1 increase, suggesting that the δ^{18} O increase primarily reflected 1–2 °C of cooling. Global sea level dropped by 80 ± 25 m at Oi-1 time, implying that the deep-sea for a continent-sized Antarctic ice sheet and 1-4 °C of cooling. The Antarctic ice sheet reached the coastline for the first time at ca. 33.6 Ma and became a driver of Antarctic circulation, which in turn affected global climate, causing increased latitudinal thermal gradients and a "spinning up" of the oceans that resulted in: (1) increased thermohaline circulation and erosional pulses of Northern Component Water and Antarctic Bottom Water; (2) increased deep-basin ventilation, which caused a decrease in oceanic residence time, a decrease in deep-ocean acidity, and a deepening of the calcite compensation depth (CCD); and (3) increased diatom diversity due to intensified upwelling.


Keywords: Antarctica, sea level, oxygen isotopes, Oligocene, Eocene.

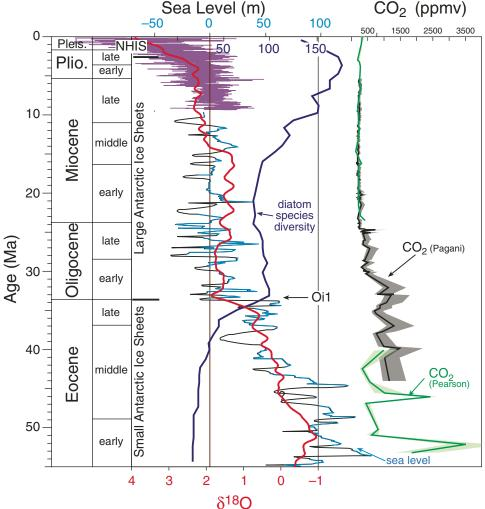
Miller, K.G., Wright, J.D., Katz, M.E., Wade, B.S., Browning, J.V., Cramer, B.S., and Rosenthal, Y., 2009, Climate threshold at the Eocene-Oligocene transition: Antarctic ice sheet influence on ocean circulation, *in* Koeberl, C., and Montanari, A., eds., The Late Eocene Earth—Hothouse, Icehouse, and Impacts: Geological Society of America Special Paper 452, p. 169–178, doi: 10.1130/2009.2452(11). For permission to copy, contact editing@geosociety.org. ©2009 The Geological Society of America. All rights reserved.

INTRODUCTION: THE BIG CHILL

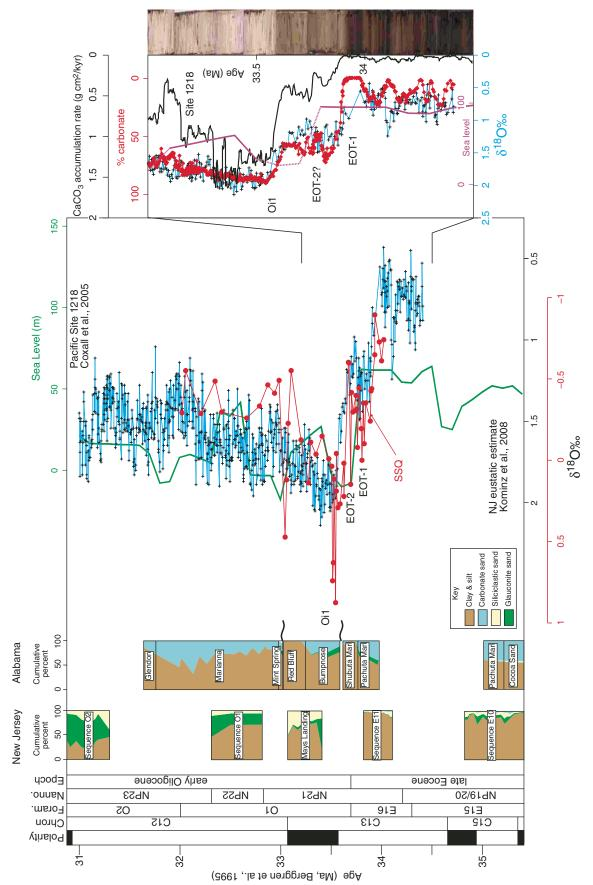
The Eocene-Oligocene transition is the most profound oceanographic and climatic change of the past 50 m.y. Cooling began in the middle Eocene and culminated in the major earliest Oligocene δ^{18} O increase (oxygen isotope event Oi-1, ca. 33.55 Ma). The Eocene-Oligocene transition is the largest of three Cenozoic deep-sea benthic foraminiferal δ^{18} O increases (Fig. 1), which also include the middle Miocene (ca. 14.8 Ma), when a permanent (i.e., dry-based) Antarctic ice sheet developed (Shackleton and Kennett, 1975), and the late Pliocene (ca. 2.6 Ma), when Northern Hemisphere ice volume increased (Shackleton et al., 1984) ("the Ice Ages"). Most studies agree that the earliest Oligocene δ^{18} O increase (Oi-1; 33.55 Ma) signaled the beginning of the icehouse Earth, with large ice sheets on Antarctica (Miller et al., 1991, 2005a, 2005b; Zachos et al., 1996). The 33.55 Ma event is marked by a 1.0% increase in deep-sea benthic foraminiferal δ^{18} O throughout the Atlantic, Pacific, Indian, and Southern Oceans (Corliss et al., 1984; Coxall et al., 2005; Keigwin, 1980; Kennett and Shackleton, 1976; Miller et al., 1987; Savin et al., 1975; Shackleton and Kennett, 1975; Zachos et al., 2001) (Fig. 1). A latest Eocene precursor 0.5% δ^{18} O increase has been documented in the deep Pacific (Coxall et al., 2005) and Gulf Coast paleoshelf (Miller et al., 2008a; Katz et al., 2008), yielding an overall increase of ~1.5 % across the Eocene-Oligocene transition (Fig. 2).

Deep-sea benthic foraminiferal δ^{18} O records reflect changes in both temperature and δ^{18} O_{seawater} due to ice-volume changes, complicating interpretations of the Eocene-Oligocene transition.¹ Over the past 50 m.y., long-term (10⁷ yr) deep-sea benthic foraminiferal δ^{18} O values have increased by ~5% (Miller et al., 1987, 2005a) (Fig. 1). Assuming that ice-volume changes can only explain ~2.0% of the total increase (assuming 0.11% per 10 m sea-level change; Fairbanks and Matthews, 1978; see following for discussion of this calibration), more than half of the long-term increase must be attributed to an ~12 °C cooling.





¹Though local fractionation resulting from evaporation/precipitation changes affects the surface ocean, it has a minimal effect on deep-sea δ^{18} O records, which reflect ice volume and deep-sea temperature (which in turn reflect high-latitude surface temperature).





Benthic foraminiferal Mg/Ca data show 12 °C of cooling over the last 50 m.y. (Lear et al., 2000), supporting this interpretation. On shorter time scales $(10^5 - 10^6 \text{ yr})$, distinguishing the relative contributions of ice versus temperature on δ^{18} O records is difficult. As a result, considerable controversy has surrounded hypotheses about the cause(s) of the latest Eocene through earliest Oligocene δ^{18} O increases, ranging from early studies that attributed them entirely to deep-water cooling (and hence, high-latitude surfacewater cooling; Shackleton and Kennett, 1975), to recent studies that ascribe the increase largely to ice-sheet expansion (Tripati et al., 2005). This latter interpretation requires continental ice storage that is ~1.5 times larger than modern ice sheets in Antarctica and the Northern Hemisphere, and it predicts a 150 m global sea-level (eustatic) fall. The extent of bipolar glaciation has been disputed (Edgar et al., 2007; Katz et al., 2008; Miller et al., 2008a) and is discussed in detail later.

The Eocene-Oligocene transition was associated with a dramatic oceanographic reorganization and the largest climatic cooling of the Cenozoic. There was a major increase in ocean productivity (see summary in Berger, 2007), a very large drop in the calcite compensation depth (CCD) (Van Andel, 1975; Coxall et al., 2005; Rea and Lyle, 2005), and pulses of strongly eroding Antarctic bottom water (see summaries in Kennett [1977] and Wright and Miller [1996]) and Northern Component Water (see summaries in Tucholke and Mountain, 1979; Miller and Tucholke, 1983; and Miller, 1992). Paleontological evidence for cooling includes the development of psychrospheric ("cold-loving") ostracods (Benson, 1975), deep-sea and shelf benthic foraminiferal extinctions and appearances (e.g., Miller et al., 1992; Thomas, 1992), extinctions in tropical planktonic and larger foraminifera (Adams et al., 1986; Keller et al., 1992; Pearson et al., 2008; Wade and Pearson, 2008), and the decline of thermophilic calcareous nannoplankton (Aubry, 1992; Dunkley Jones et al., 2008). Terrestrial cooling is indicated by pollen changes (e.g., New Jersey; Owens et al., 1988) and a mammalian turnover (e.g., England; Hooker et al., 2004). Regional aridification was associated with terrestrial cooling (e.g., the Himalayas; Dupont-Nivet et al., 2007; Zanazzi et al., 2007).

Various hypotheses linking these Eocene-Oligocene changes have been postulated. Until recently, the predominant hypothesis has been that the undocking of Australia from Antarctica and the opening of the Drake Passage led to development of the Antarctic Circumpolar Current. This thermally isolated Antarctica from the relatively warm water coming from the Subtropical Gyre, thereby cooling the continent (Kennett, 1977). The role of the Antarctic Circumpolar Current and thermal isolation has recently been both affirmed (Exon et al., 2004) and challenged (Huber et al., 2004), leaving the role of the gateway uncertain. Alternatively, a coupled global climate-ocean-ice model of the Eocene-Oligocene transition (DeConto and Pollard, 2003) has suggested that pervasive glaciation of Antarctica was triggered by a drop of atmospheric CO₂ below a critical threshold of 2.8 times pre-anthropogenic levels. The DeConto and Pollard (2003) model also suggested that opening of the Drake Passage could only have had a role in triggering the glaciation in the context of atmospheric CO₂ already near the critical threshold, although the increase in biological productivity, stimulated by the initiation/increase of the Antarctic Circumpolar Current, might have indirectly contributed to lowering atmospheric pCO_2 (Scher and Martin, 2006). Though the role of gateways versus CO_2 remains unresolved, it is clear that cooling in Antarctica resulted in the development of a large ice sheet across the Eocene-Oligocene transition. We hypothesize here that when the Antarctic ice sheet grew above a critical threshold, extending beyond the coastline for the first time, it began to influence ocean and climate changes.

Here, we synthesize published δ^{18} O records spanning the Eocene-Oligocene transition (Fig. 1) and compare them with records of sea level (Miller et al., 2005a; Kominz et al., 2008), passive margin sequences (Miller et al., 2005a, 2008a), CO, (Pagani et al., 1999, 2005; Pearson and Palmer, 2000), diatom diversity (Katz et al., 2005), and deep-sea carbonate accumulation (Coxall et al., 2005). We distinguish temperature from ice-volume effects by comparing δ^{18} O records (Figs. 1 and 2) with: (1) a global sea-level estimate that was derived from backstripping² New Jersey coastal plain core holes (Miller et al., 2005a; Kominz et al., 2008) and from evaluation of sequence stratigraphic records from St. Stephens Quarry (SSQ), Alabama (Miller et al., 2008a); and (2) by comparison with published Mg/Ca records from Deep Sea Drilling Project (DSDP) Site 522 (Lear et al., 2000), Ocean Drilling Program (ODP) Site 1218 (Lear et al., 2004), and SSQ (Katz et al., 2008).

ICE VOLUME VERSUS TEMPERATURE CHANGES AND THE EOCENE-OLIGOCENE TRANSITION

The Precursor (EOT1 and EOT2) Increases

Katz et al. (2008) named the transient precursor δ^{18} O increase (33.8 Ma) at Sites 1218 (Coxall et al., 2005), 522 (Zachos et al., 1996), and SSQ (Miller et al., 2008a; Katz et al., 2008) "EOT-1" for "Eocene-Oligocene transition event 1." EOT-1 is associated with an extinction in planktonic foraminifera (the Turborotalia cerroazulensis lineage) (Miller et al., 2008a; Pearson et al., 2008) that has been dated at 33.80 Ma (Berggren et al., 1995). At SSQ, EOT-1 is manifested as a 0.9% δ^{18} O increase in neritic (~75 m paleodepth) benthic foraminifera and 2.5 °C cooling as determined by Mg/Ca paleothermometry (Katz et al., 2008). A similar cooling (2.0 °C) at deep-sea Sites 522 and 1218 determined by Mg/Ca is associated with benthic foraminiferal δ^{18} O increases of ~0.5%. This suggests that a δ^{18} O_{seawater} increase of ~0.4% (SSQ) to 0.1% (522 and 1218) was associated with EOT-1 (Katz et al., 2008). A $\delta^{18}O_{\text{seawater}}$ change of 0.1%*o*-0.4%*o* would have resulted from an ~10-35 m sea-level fall using calibrations discussed herein later.

²This is a method that progressively removes the effects of compaction, loading (either Airy or two-dimensional flexural loading), and thermal subsidence from margin records. The residual is the result of eustatic and nonthermal tectonic changes. In the absence of nonthermal tectonism, it provides a eustatic estimate.

Sea-level records across EOT-1 are not clear, in part because the published sea-level estimates (Miller et al., 2005a; Kominz et al., 2008) are not sensitive to small changes on short time scales (<1 m.y.). EOT-1 falls near a long hiatus in New Jersey, and, given the temporal resolution, it is likely that this hiatus is a concatenation of EOT-1 and Oi-1. Thus, the sea-level estimates based on New Jersey sequences (Miller et al., 2005a; Kominz et al., 2008) do not reflect this drop. Published sequence stratigraphic analyses at SSQ did not reveal a sea-level fall associated with the EOT-1 increase measured directly on the core (Miller et al., 2008a); however, a glauconite bed occurs at the same level as the EOT-1 increase at SSQ. This glauconite bed may represent a previously undetected unconformity and associated hiatus (i.e., glauconite sands often overlie sequence boundaries in the coastal plain because lowstand deposits are largely missing; Miller et al., 2005a). The SSQ sections are not sensitive to sea-level variations that are less than ~25 m because they were deposited in relatively deep shelf waters (~75 m; Miller et al., 2008a). As noted by Katz et al. (2008), a global sea-level fall at this time is supported by a correlative erosional event in the Priabonian type section (Brinkhuis and Visscher, 1995) in inner neritic carbonate facies most sensitive to small sea-level changes. We follow Katz et al. (2008) in interpreting EOT-1 as primarily a global cooling event of 2 °C and minor sea-level fall (~25 m).

Katz et al. (2008) noted a second earliest Oligocene (ca. 33.63 Ma) ~0.8% $_{0}$ δ^{18} O increase, termed EOT-2, at SSQ (with no detectible hiatus), Site 522, and Site 1218. Mg/Ca data are lacking for this event, and its significance in terms of temperature versus ice volume remains unclear. The EOT-2 δ^{18} O increase occurs within a sequence at SSQ (within the Shubuta Marl) in a section with no marked lithologic or sequence stratigraphic changes and no evidence of an unconformity as expected from a sea-level fall (Miller et al., 2008a). However, EOT-2 occurs in the upper part of the sequence associated with a shallowing-upward section, and estimates from Sites 1218 and 522 indicate a minor change in the $\delta^{18}O_{seawater}$ with EOT-2 (Katz et al., 2008). Thus, though we interpret EOT-2 as primarily a temperature drop, a sea-level component cannot be precluded.

The Oi-1 Increase

The greenhouse-to-icehouse transition culminated in the earliest Oligocene Oi-1 event (33.55 Ma), which is associated with an ~1‰ δ^{18} O increase in benthic foraminifera at SSQ and DSDP Site 522 and ODP Sites 744 and 1218. Global sea-level estimates derived from New Jersey backstripping (Figs. 1 and 2) show that a eustatic fall of 55 m occurred at ca. 33.5 Ma (Kominz and Pekar, 2001; Miller et al., 2005a; Kominz et al., 2008), correlated with the earliest Oligocene Oi-1 δ^{18} O increase. This decrease is equivalent to the growth of an Antarctic ice sheet of 25 × 10⁶ km³, similar to the amount stored in East Antarctica today. The 55 m fall explains 0.55‰-0.66‰ of a global change in seawater δ^{18} O using the sea-level calibration of 0.10‰/10 m derived for the Oligocene (Pekar et al., 2002), the calibration of 0.11‰/10 m derived for the Pleistocene (Fairbanks and Matthews, 1978), or the calibration of 0.12%/10 m of Katz et al. (2008) for the Eocene-Oligocene. This indicates that the remaining ~0.34%-0.45% of the increase at 33.55 Ma was due cooling of ~1.5-2 °C.

Uncertainties in the sea-level and/or δ^{18} O calibration potentially range from ~0.055% to 0.12%/10 m (Miller et al., 1987; Pekar et al., 2002; Katz et al., 2008). The outside limits for any sea-level or δ^{18} O calibration are provided by the upper limit for freezing of ice sheets (~-17%) and the lower limit of the modern Antarctic ice sheet (~-40%), yielding a minimum calibration of 0.055%/10 m (Miller et al., 1987) and a maximum of 0.12%/10 m (Katz et al., 2008). The Pleistocene calibration is 0.11%/10 m (Fairbanks and Matthews, 1978). Pekar et al. (2002) estimated an Oligocene calibration of $0.10 \pm 0.02\%/10$ m, similar to the value of 0.1%/10 m obtained from climate models (DeConto and Pollard (2003). Katz et al. (2008) determined a calibration of 0.12%/10 m for the Eocene-Oligocene transition. Thus, empirical calibration suggests that the average sea-level δ^{18} O calibration for the Cenozoic is 0.11 ± 0.1% (Fairbanks and Matthews, 1978; Pekar et al., 2002; Katz et al., 2008).

There are significant uncertainties in the sea-level estimate. Lowstand deposits are generally not represented in the coastal plain records used to construct the eustatic estimate (Miller et al., 2005a; Kominz et al., 2008). By conducting two-dimensional backstripping, Kominz and Pekar (2001) were able to estimate decreases during lowstand and thus reconstruct a nearly complete sea-level cycle for the earliest Oligocene sea-level lowering that correlates with Oi-1. Still, the upper limit of the eustatic fall could have been as high as 70 m. These estimates of a 55-70 m eustatic change do not take into account the isostatic response of the oceanic lithosphere to the change in weight of the overlying water (hydroisostasy). The actual water-volume change from transferring ocean water to glacial ice is ~33% higher than the eustatic change, assuming full isostatic compensation is attained. Hence, the 55-70 m eustatic change corresponds to a volume-equivalent change in the depth/thickness of ocean water of ~82-105 m (correcting for isostatic loading and assuming full compensation). Thus, the sea-level record only places moderate constraints on the ice-volume component of the $\delta^{18}O$ increase: anywhere from 55% to 100% of the 1.0% increase can be explained by a sea-level fall of 55-105 m.

Mg/Ca records place additional constraints on the $\delta^{18}O_{seawater}$ changes associated with the Oi-1 increase, though deep-sea Mg/Ca records may be overprinted by other effects (Lear et al., 2004; Katz et al., 2008). Both deep Atlantic DSDP Site 522 and deep Pacific ODP Site 1218 show no cooling or slight warming at Oi-1 time according to Mg/Ca paleothermometry (Lear et al., 2000, 2004). This observation led Tripati et al. (2005) to attribute the bulk of the 1.5‰ $\delta^{18}O$ increase associated with the Eocene-Oligocene transition (i.e., both the EOT-1 and Oi-1 increase) to growth of ice sheets. However, the ~1.2 km drop in the CCD that occurred at the Eocene-Oligocene transition (van Andel, 1975; Coxall et al., 2005; Rea and Lyle, 2005) may have caused changes in carbonate ion activity that masked an estimated 2 °C cooling in

deep-sea Mg/Ca records (Lear et al., 2004). At SSQ, the Mg/Ca record supports 2 °C of cooling associated with the ~1.0% Oi-1 δ^{18} O increase, suggesting a 0.55% δ^{18} O_{seawater} change.

Thus, we conclude that the Eocene-Oligocene transition occurred in three major steps: (1) a precursor EOT-1 δ^{18} O increase at 33.80 Ma that was caused by a 2 °C deep-water cooling and a minor sea-level fall (~25 m) followed by a partial return to preevent values; (2) a deep-water cooling and minor sea-level fall associated with the EOT-2 increase at 33.63 Ma; and (3) a deepwater cooling of 2 °C and a major sea-level fall of 80 ± 25 m at Oi-1 time (33.45 Ma).³ This implies the development of an Antarctic ice sheet that was as large or larger than that of present day. It does not require large Northern Hemisphere ice sheets. Edgar et al. (2007) similarly concluded that large Antarctic ice sheets predated large Northern Hemisphere ice sheets. However, it is likely given evidence from Arctic drilling (St. John, 2008) that at least Greenland-sized ice sheets existed during the Eocene and during times of peak glaciation such as Oi-1 (see following).

IMPLICATIONS OF A LARGE ANTARCTIC ICE SHEET

The cause of the earliest Oligocene oxygen isotope increase and the role of CO₂ (e.g., Pagani et al., 2005) versus changing ocean gateways (Kennett, 1977) have been hotly contested. The long-term δ^{18} O trend parallels atmospheric CO₂ estimates (Pagani et al., 1999, 2005), linking long-term (10⁷ yr) global cooling to lower CO₂ (Fig. 1). Published modeling results (DeConto and Pollard, 2003) emphasized the importance of CO, on cryospheric development, where gateways played a role only in adjusting the critical pCO_2 threshold for Antarctic glaciation. These modeling studies suggest that a decrease in atmospheric CO, below a critical threshold (2.4-2.8 times pre-anthropogenic levels [280 ppm] for models with open and closed Drake Passage) in the earliest Oligocene could have triggered the growth of a large Antarctic ice sheet (Fig. 1), and sea-level estimates (Miller et al., 2005a; Kominz et al., 2008) that require a near modern-sized Antarctic ice sheet developed at ca. 33.55 Ma. DeConto et al. (2007) linked the growth of the Antarctic ice sheet to a CO₂ fall below this threshold, which is roughly consistent with the observed CO₂ estimates (Fig. 1). Though it is likely that there were small $(5-15 \times 10^6 \text{ km}^3)$, ephemeral ice sheets during the greenhouse world of the Late Cretaceous to Eocene (Miller et al., 2005b), the earliest Oligocene saw the first continent-sized ice sheet since the Permian (ca. 280 Ma). Recent studies point toward much older Northern Hemisphere glaciation than was previously thought (e.g., middle Eocene; Moran et al., 2006; Eldrett et al., 2007), but the restriction of physical evidence for Northern Hemisphere glaciation (see summary in Wright and Miller, 1996) necessarily relegates it to a relatively small role (e.g., similar to the modern-day 5–7 m sea-level equivalent stored in Greenland) until the last 2.6 m.y.

We suggest that the Antarctic ice sheet became a driver of, not just a response to, climate change beginning in the earliest Oligocene, causing increased meridional thermal gradients and a "spinning up" of the oceans (greater thermohaline and winddriven circulation). Enhanced wind circulation due to katabatic winds resulted in increased wind shear/curl and hence increased circum-Antarctic upwelling. In addition, increased salt rejection due to ice-shelf and sea-ice freezing led to enhanced formation of Antarctic Bottom Water (AABW). Combined, these factors led to increased ventilation of the deep ocean, a decrease in residence time, and increased Southern Ocean productivity as discussed by Berger (2007). During the Eocene-Oligocene transition, the Antarctic ice sheet reached sufficient proportions to influence the ocean adjacent to the continent, resulting in increased sea ice and deep-water production. As first noted by Kennett and Shackleton (1976) and recently emphasized by models (DeConto et al., 2007), the formation of extensive sea ice likely played a role in changing deep-water circulation. There is considerable evidence that the Eocene-Oligocene transition was associated with the greatest change in deep-ocean circulation of the past 50 m.y. (Fig. 3). Thermohaline circulation dramatically increased in the early Oligocene (Fig. 3) with pulses of Southern Component Water (SCW; analogous to modern AABW; Kennett, 1977; Wright and Miller, 1996) and Northern Component Water (NCW; analogous to modern North Atlantic Deep Water) (Miller and Tucholke, 1983; Miller, 1992; Davies et al., 2001). An erosional event in the southern oceans caused hiatuses in numerous early Oligocene southern ocean cores and has been attributed to an increase in SCW (Kennett, 1977; Wright and Miller, 1996). The high supply of SCW is also indicated by the very high δ^{18} O values measured at high southern latitudes (Kennett and Stott, 1990), indicative of a "cold spigot" (Miller, 1992; Miller et al., 2008b). Seismic profiles and hiatus distributions document a coeval early Oligocene pulse of widespread erosion that cut unconformities associated with Horizon Au (Fig. 3; Mountain and Miller, 1992; Tucholke and Vogt, 1979) and reflector R4 (Miller and Tucholke, 1983) in the North Atlantic. This erosion correlates with high δ^{13} C values in the North Atlantic following the 33.55 Ma Oi-1 event (Fig. 3; Miller, 1992), supporting seismic and hiatus evidence that indicates a NCW source in the earliest Oligocene. Northern Hemisphere high latitudes cooled concomitantly with polar cooling in the Southern Hemisphere, making the North Atlantic a viable source region for deep water (albeit briefly) in the earliest Oligocene (see also Via and Thomas, 2006; Davies et al., 2001; Abelson et al., 2007).

A dramatic deepening of the CCD occurred across the Eocene-Oligocene transition (van Andel, 1975; Coxall et al., 2005; Rea and Lyle, 2005). Both the 33.80 (EOT-1) and 33.55 Ma (Oi1) δ^{18} O increases were associated with increases in carbonate content and mass accumulation rates in the deep Pacific (Coxall et al., 2005), and there appears to be a third, smaller increase associated with EOT-2 (Fig. 2). This indicates

³These estimates include errors in the eustatic estimate plus those due to water loading; e.g., the eustatic estimate for Oi-1 is 55–70 m, with water thickness increase of 55 m (i.e., no loading) to 105 m (i.e., full compensation).

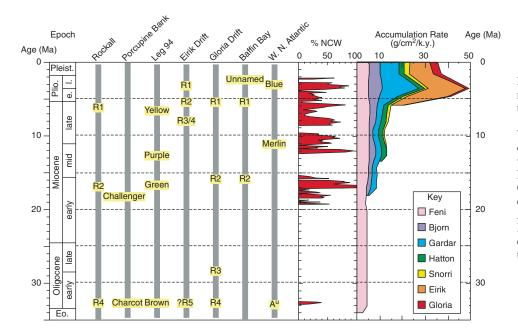


Figure 3. Age of North Atlantic seismic reflectors showing widespread erosional unconformities at ca. 34 Ma, ca. 20–16 Ma, ca. 13–10 Ma, and ca. 5 Ma; W.N.—Western North. Estimated flux of Northern Component Water (NCW) was derived using δ^{13} C records from the North Atlantic, Southern, and Pacific Oceans (Wright and Miller, 1996). Accumulation rates of northern North Atlantic drifts modified after Wright and Miller (1996). Note that increase in total drift accumulation corresponds to detection of NCW using δ^{13} C records.

that the CCD deepening occurred in two to three steps tightly coupled to the oxygen isotopic increases. We also note that although the drop in %CaCO₃ at EOT-1 was as large as or larger than at Oi-1 time (Fig. 2), the carbonate accumulation rate data indicate that it was the latter event that was more significant. The deepening of the CCD can be attributed to one of the following: (1) an increase in deep-basin carbonate deposition at the expense of shallow carbonates, likely caused by sea-level fall (shelf-basin fractionation); (2) increased weathering of silicate rocks; (3) a global intensification of carbonate export to the deep sea, possibly caused by increased continental input to the oceans, or (4) a decrease of deep-ocean residence time.

Previous studies have attributed the CCD drop to a glacioeustatic fall and a shift in shelf-basin fractionation (Coxall et al., 2005; Merico et al., 2008). We argue that shelf-basin fractionation cannot be invoked to explain the CCD drop because: (1) the sea-level fall associated with Oi-1 (33.55 Ma) was too small $(80 \pm 25 \text{ m})$ to account for the large deepening of the CCD (i.e., numerous Cenozoic sea-level events of this magnitude [Miller et al., 2005a] had little effect on the CCD); and (2) there was a CCD drop associated with EOT-1 despite that fact that there was only a small (~25 m) sea-level fall at that time. Though weathering may have increased in the earliest Oligocene (Robert and Kennett, 1997) and contributed to a global increase in carbonate production, global Oligocene sedimentation rates were low, and it is doubtful that input changes can explain the CCD drop. Rea and Lyle (2005) similarly argued convincingly that the CCD drop could not be entirely due to shelf-basin shift and suggested that a sudden increase in weathering and erosion rates would be unlikely to account for the change, thus implicating variations in deep-sea preservation. We argue that the links among deepsea temperature, an increase in thermohaline circulation, and the drop in the CCD are manifest as to its cause: increased thermohaline circulation and deep-basin ventilation caused a decrease in oceanic residence time and a decrease in deep-ocean acidity, allowing carbonate to be preserved at greater depth and produce a deeper CCD.

One reason that modeling studies (Merico et al., 2008) have favored shelf-basin fractionation for the CCD drop and ignored the importance of deep-sea ventilation is because they attempted to explain not only the CCD drop but also high global δ^{13} C values (e.g., Zachos et al., 1996). Carbon isotopic values began to increase at Oi-1 time, and high values lasted for ~1 m.y. (Zachos et al., 1996). Models showed that the CCD drop could be explained by an increase in organic carbon burial, an increase in silica over calcareous plankton deposition, or a shelf-basin fractionation, but only a transient event such as sealevel change could explain the transitory δ^{13} C peak (Merico et al., 2008). We note that the high δ^{13} C values must reflect a change in the input or burial of organic carbon relative to carbonate carbon and that such million-year-scale $\delta^{13}C$ cycles of ~1% typify the Oligocene to Miocene (Miller and Fairbanks, 1985). We argue that the high carbon isotopic values were not coupled directly to the CCD drop, and the δ^{13} C increase was due to a million-year-scale increase in organic carbon export relative to carbonate (as first noted by Zachos et al., 1996), and the CCD drop was due to increased deep-sea residence time.

Antarctic cooling coupled with tropical temperature stability (Pearson et al., 2007) implies a sharp increase in latitudinal thermal gradients (Shackleton and Kennett, 1975) that caused increased atmospheric circulation (Dupont-Nivet et al., 2007) and ocean upwelling (Berger, 2007). EOT-2 (33.63 Ma) corresponds to a major drop in nannofossil diversity in Tanzanian cores (Dunkley Jones et al., 2008), which is interpreted as a response to surface-water eutrophication. The increased latitudinal and vertical thermal gradients caused a "spinning up" of the oceans and increased wind-driven upwelling and mesoscale eddy turbulence that contributed to greater nutrient recycling, which in turn stimulated a rapid diversification of diatoms (Falkowski et al., 2004a, 2004b; Katz et al. 2004; Finkel et al., 2005, 2007). As summarized by Katz et al. (2005), marine diatoms are favored over other eukaryotic phytoplankton by conditions with high turbulent mixing and thus are related to increased water-column stratification and latitudinal thermal gradients. Diatom species diversity remarkably mirrors the deep-sea δ^{18} O record across the Eocene-Oligocene transition (Fig. 1), as expected if deep-sea temperatures were also related to latitudinal thermal gradients and water-column stratification.

We note that diatom diversity increased not only at the Eocene-Oligocene transition but also in the middle Miocene and late Miocene–Pliocene (Fig. 1), when diversification included more bloom-forming diatoms (requiring high nutrient levels); these were also intervals of increased latitudinal thermal gradients and enhanced global circulation (Wright and Miller, 1996). Our comparisons (Fig. 1) indirectly link silica productivity to these intervals of global cooling and increased latitudinal thermal gradients.

As hypothesized by DeConto and Pollard (2003), atmospheric CO₂, which declined below a critical threshold in the earliest Oligocene, may have propelled the climate system into a new state, one with a large Antarctic ice sheet. We suggest the continent-sized ice sheet provided positive feedback that was felt throughout the climate system, probably through the profound effects of sea ice on ocean circulation and chemistry. Though there are large uncertainties in atmospheric CO₂ estimates (Fig. 1), it appears that the broad-scale trends in Cenozoic CO₂ and the long-term (10⁷ yr scale) sea-level record (Fig. 1) track each other. The first-order trends of decreasing atmospheric CO₂ and falling sea level appear to have been coupled since 50 Ma, strongly implying a link through changes in ocean crust production rates (Larson, 1991; Miller et al., 2005a). The global long-term cooling of ~12 °C associated with the lowering of CO₂ can only explain 12 m of steric sea-level fall, and therefore the bulk of the longterm fall of ~100 m (Kominz et al., 2008) must have been due to: (1) long-term ice growth and isostatic compensation (~50 m); and (2) lower ocean crust production rates (~40 m). Higher estimates of long-term fall (e.g., Müller et al., 2008) would require greater reduction in ocean crust production rates. The cause of the drop in CO₂ is less clear, and it may be attributed to lower degassing due to lower ocean crust production rates and/or possibly to higher continental weathering rates. The correlation between long-term CO₂ and long-term sea level (Fig. 1) suggests that they are linked through ocean crust production rates.

This evaluation of the Eocene-Oligocene transition provides perspective on the evolution of Cenozoic climate. Oxygen isotope shifts that occur through the Eocene-Oligocene transition (Fig. 1), in the middle Miocene (Fig. 1), and in the mid-Pliocene overshoot estimates of CO₂ and sea-level change, suggesting am-

plification within the climate system. This implies that CO₂ was not the only driver of Cenozoic climate change, and it leaves open the possibility that CO₂ changes were augmented by a positive feedback mechanism for climate change (e.g., large Antarctic ice sheets, increasing latitudinal thermal gradients, and ocean circulation, resulting in additional CO₂ drawdown and cooling). These events mark major changes in the climate state that were amplified by processes other than changes in CO₂, as first suggested in a prescient paper by Berger (1982). In the case of these three events, it appears that the development of continental-scale ice sheets was an important factor in the amplification of the climate system: (1) in the Eocene-Oligocene transition, the development of a continental-scale ice sheet on Antarctica resulted in major feedbacks through thermohaline circulation and ocean upwelling; (2) in the middle Miocene, the development of a permanent (i.e., dry-based) ice sheet in Antarctica further increased latitudinal thermal gradients (Wright and Miller, 1996); and (3) in the Pliocene, the growth of large Northern Hemisphere ice sheets exerted another amplification, perhaps through a reduction in NCW.

ACKNOWLEDGMENTS

We thank C. Koeberl, D. Hodell, and an anonymous reviewer for comments. This work was supported by National Science Foundation (NSF) grants EAR-06-06693 (Miller) and OCE-06-23256 (Katz, Miller, Wade, Wright).

REFERENCES CITED

- Abelson, M., Agnon, A., and Almogi-Labina, A., 2007, Indications for control of the Iceland plume on the Eocene-Oligocene "greenhouse-icehouse" climate transition: Earth and Planetary Science Letters, v. 265, p. 33–48, doi: 10.1016/j.epsl.2007.09.021.
- Adams, C.G., Butterlin, J., and Samanta, B.K., 1986, Larger foraminifera and events at the Eocene-Oligocene boundary in the Indo–West Pacific region, *in* Pomerol, C., and Premoli Silva, I., eds., Terminal Eocene Events: Amsterdam, Elsevier, p. 237–252.
- Aubry, M.-P., 1992, Late Paleogene calcareous nannoplankton evolution: A tale of climatic deterioration, *in* Prothero, D., and Berggren, W.A., The Eocene-Oligocene Climatic and Biotic Changes: Princeton, New Jersey, Princeton University Press, p. 272–309.
- Benson, R., 1975, The origin of the psychrosphere as recorded in changes of deep-sea ostracode assemblages: Lethaia, v. 8, p. 69–83, doi: 10.1111/ j.1502-3931.1975.tb00919.x.
- Berger, W.H., 1982, Deep-sea stratigraphy: Cenozoic climate steps and the search for chemoclimatic feedback, *in* Einsele, G., and Seilacher, A., eds., Cyclic and Event Stratification: New York, Springer, p. 121–157.
- Berger, W.H., 2007, Cenozoic cooling, Antarctic nutrient pump, and the evolution of whales: Deep-Sea Research, Part II—Topical Studies in Oceanography, v. 54, p. 2399–2421, doi: 10.1016/j.dsr2.2007.07.024.
- Berggren, W.A., Kent, D.V., Swisher, C.C., III, and Aubry, M.-P., 1995, A revised Cenozoic geochronology and chronostratigraphy, *in* Berggren, W.A., Kent, D.V., and Hardenbol, J., eds., Geochronology, Time Scales and Global Stratigraphic Correlations: A Unified Temporal Framework for an Historical Geology: Society for Sedimentary Geology (SEPM) Special Publication 54, p. 129–212.
- Brinkhuis, H., and Visscher, H., 1995, The upper boundary of the Eocene series: A reappraisal based on dinoflagellate cyst biostratigraphy and sequence stratigraphy, *in* Berggren, W.A., Kent, D.V., and Hardenbol, J., eds., Geochronology, Time Scales and Global Stratigraphic Correlations: A Unified Temporal Framework for an Historical Geology: Society for Sedimentary Geology (SEPM) Special Publication 54, p. 295–304.

- Corliss, B.H., Aubry, M.-P., Berggren, W.A., Fenner, J.M., Keigwin, L.D., Jr., and Keller, G., 1984, The Eocene/Oligocene boundary event in the deep sea: Science, v. 226, p. 806–810, doi: 10.1126/science.226.4676.806.
- Coxall, H.K., Wilson, P.A., Pälike, H., Lear, C.H., and Backman, J., 2005, Rapid stepwise onset of Antarctic glaciation and deeper calcite compensation in the Pacific Ocean: Nature, v. 433, p. 53–57, doi: 10.1038/ nature03135.
- Davies, R., Cartwright, J., Pike, J., and Line, C., 2001, Early Oligocene initiation of North Atlantic Deep Water formation: Nature, v. 410, p. 917–920, doi: 10.1038/35073551.
- DeConto, R., and Pollard, D., 2003, Rapid Cenozoic glaciation of Antarctica induced by declining atmospheric CO₂: Nature, v. 421, p. 245–249, doi: 10.1038/nature01290.
- DeConto, R., Pollard, D., and Harwood, D., 2007, Sea ice feedback and Cenozoic evolution of Antarctic climate and ice sheets: Paleoceanography, v. 22, p. PA3214, doi: 10.1029/2006PA001350.
- Dunkley Jones, T., Bown, P.R., Pearson, P.N., Wade, B.S., Coxall, H.K., and Lear, C.H., 2008, Major shifts in calcareous phytoplankton assemblages through the Eocene-Oligocene transition of Tanzania and their implications for low-latitude primary production: Paleoceanography, v. 23, PA4204, doi: 10.1029/2008PA001640.
- Dupont-Nivet, G., Krijgsman, W., Langereis, C.G., Abels, H.A., Dai, S., and Fang, X., 2007, Tibetan Plateau aridification linked to global cooling at the Eocene-Oligocene transition: Nature, v. 445, p. 635–638, doi: 10.1038/nature05516.
- Edgar, K.M., Wilson, P.A., Sexton, P.F., and Suganuma, Y., 2007, No extreme bipolar glaciation during the main Eocene calcite compensation shift: Nature, v. 448, p. 908–911, doi: 10.1038/nature06053.
- Eldrett, J.S., Harding, I.C., Wilson, P.A., Butler, E., and Roberts, A.P., 2007, Continental ice in Greenland during the Eocene and Oligocene: Science, v. 446, p. 176–179.
- Exon, N.F., Kennett, J.P., and Malone, M.J., 2004, Leg 189 synthesis: Cretaceous-Holocene history of the Tasmanian gateway, *in* Exon, N.F., Kennett, J.P., and Malone, M.J., et al., Proceedings of the Ocean Drilling Program, Scientific Results, Volume 189: College Station, Texas, Ocean Drilling Program, p. 1–37.
- Fairbanks, R.G., and Matthews, R.K., 1978, The marine oxygen isotopic record in Pleistocene coral, Barbados, West Indies: Quaternary Research, v. 10, p. 181–196, doi: 10.1016/0033-5894(78)90100-X.
- Falkowski, P.G., Katz, M.E., Knoll, A., Quigg, A., Raven, J.A., Schofield, O., and Taylor, M., 2004a, The evolutionary history of eukaryotic phytoplankton: Science, v. 305, p. 354–360, doi: 10.1126/science.1095964.
- Falkowski, P.G., Schofield, O., Katz, M.E., van de Schootbrugge, B., and Knoll, A., 2004b, Color wars: Why is the land green and the ocean red?, *in* Thierstein, H., and Young, J.R., eds., Coccolithophores—From Molecular Processes to Global Impact: Berlin, Springer-Verlag, p. 429–453.
- Finkel, Z.V., Katz, M.E., Wright, J.D., Schofield, O.M.E., and Falkowski, P.G., 2005, Climatically driven evolutionary change in the size of diatoms over the Cenozoic: Proceedings of the National Academy of Sciences of the United States of America, v. 102, p. 8927–8932, doi: 10.1073/ pnas.0409907102.
- Finkel, Z.V., Sebbo, J., Feist-Burkhardt, S., Irwin, A.J., Katz, M.E., Schofield, O.M.E., Williams, J., Young, J., and Falkowski, P.G., 2007, A universal driver of macroevolutionary change in the size of marine phytoplankton over the Cenozoic: Proceedings of the National Academy of Sciences of the United States of America, v. 104, no. 51, p. 20,416–20,420, doi: 10.1073/pnas.0709381104.
- Hooker, J.J., Collinson, M.E., and Siller, N.P., 2004, Eocene-Oligocene mammalian faunal turnover in the Hampshire Basin, UK: Calibration to the global time scale and the major cooling event: Journal of the Geological Society of London, v. 161, p. 161–172, doi: 10.1144/0016-764903-091.
- Huber, M., Brinkhuis, H., Stickley, C.E., Döös, K., Sluijs, A., Warnaar, J., Schellenberg, S.A., and Williams, G.L., 2004, Eocene circulation of the Southern Ocean: Was Antarctica kept warm by subtropical waters?: Paleoceanography, v. 19, p. PA4026, doi: 10.1029/2004PA001014.
- Katz, M.E., Finkel, Z., Grzebyk, D., Knoll, A.H., and Falkowski, P.G., 2004, Evolutionary trajectories and biogeochemical impacts of marine eukaryotic phytoplankton. 2004: Annual Review of Ecology Evolution and Systematics, v. 35, p. 523–556, doi: 10.1146/annurev.ecolsys.35.112202.130137.
- Katz, M.E., Wright, J.D., Miller, K.G., Cramer, B.S., Fennel, K., and Falkowski, P.G., 2005, Biological overprint of the geological carbon cycle: Marine Geology, v. 217, p. 323–338, doi: 10.1016/j.margeo.2004.08.005.

- Katz, M.E., Miller, K.G., Wright, J.D., Wade, B.S., Browning, J.V., Cramer, B.S., and Rosenthal, Y., 2008, Stepwise transition from greenhouse to icehouse climates: Nature Geoscience, v. 1, p. 329–334, doi: 10.1038/ ngeo179.
- Keigwin, L.D., 1980, Palaeoceanographic change in the Pacific at the Eocene-Oligocene boundary: Nature, v. 287, p. 722–725, doi: 10.1038/287722a0.
- Keller, G., MacLeod, N., and Barrera, E., 1992, Eocene-Oligocene faunal turnover in planktic foraminifera, and Antarctic glaciation, *in* Prothero, D.R., and Berggren, W.A., eds., Eocene-Oligocene Climatic and Biotic Evolution: Princeton, New Jersey, Princeton University Press, p. 218–244.
- Kennett, J.P., 1977, Cenozoic evolution of Antarctic glaciation, the circum-Antarctic Ocean, and their impact on global paleoceanography: Journal of Geophysical Research, v. 82, p. 3843–3860, doi: 10.1029/ JC082i027p03843.
- Kennett, J.P., and Shackleton, N.J., 1976, Oxygen isotopic evidence for the development of the psychrosphere 38 Myr ago: Nature, v. 260, p. 513–515, doi: 10.1038/260513a0.
- Kennett, J., and Stott, L., 1990, Proteus and Proto-Oceanus: Ancestral Paleogene oceans as revealed from Antarctic stable isotopic results, ODP Leg 113, *in* Barker, P., and Kennett, J., et al., Proceedings of the Ocean Drilling Program, Scientific Results, Volume 113: College Station, Texas, Ocean Drilling Program, p. 865–880.
- Kominz, M.A., and Pekar, S.F., 2001, Oligocene eustasy from two-dimensional sequence stratigraphic backstripping: Geological Society of America Bulletin, v. 113, p. 291–314, doi: 10.1130/0016-7606(2001)113<0291:OEFTDS> 2.0.CO;2.
- Kominz, M.A., Browning, J.V., Miller, K.G., Sugarman, P.J., Misintseva, S., and Scotese, C.R., 2008, Late Cretaceous to Miocene sea-level estimates from the New Jersey and Delaware coastal plain coreholes: An error analysis: Basin Research, v. 20, p. 211–226, doi: 10.1111/j.1365-2117 .2008.00354.x.
- Larson, R.L., 1991, Geological consequences of superplumes: Geology, v. 19, p. 963–966, doi: 10.1130/0091-7613(1991)019<0963:GCOS>2.3.CO;2.
- Lear, C.H., Elderfield, H., and Wilson, P.A., 2000, Cenozoic deep-sea temperatures and global ice volumes from Mg/Ca in benthic foraminiferal calcite: Science, v. 287, p. 269–272, doi: 10.1126/science.287.5451.269.
- Lear, C.H., Rosenthal, Y., Coxall, H.K., and Wilson, P.A., 2004, Late Eocene to early Miocene ice sheet dynamics and the global carbon cycle: Paleoceanography, v. 19, p. 4015, doi: 10.1029/2004PA001039.
- Merico, A., Tyrrell, T., and Wilson, P.A., 2008, Eocene/Oligocene ocean deacidification linked to Antarctic glaciation by sea-level fall: Nature, v. 452, p. 979–982, doi: 10.1038/nature06853.
- Miller, K.G., 1992, Middle Eocene to Oligocene stable isotopes, climate, and deep-water history: The Terminal Eocene Event?, *in* Prothero, D., and Berggren, W.A., eds., Eocene-Oligocene Climatic and Biotic Evolution: Princeton, New Jersey, Princeton University Press, p. 160–177.
- Miller, K.G., and Fairbanks, R.G., 1985, Oligocene to Miocene carbon isotope cycles and abyssal circulation changes, *in* Sundquist, E.T., and Broecker, W.S., eds., The Carbon Cycle and Atmospheric CO₂: Natural Variations Archean to Present: American Geophysical Union, Geophysical Monograph 32, p. 469–486.
- Miller, K.G., and Tucholke, B.E., 1983, Development of Cenozoic abyssal circulation south of the Greenland-Scotland Ridge, *in* Bott, M.H.P., Saxov, S., Talwani, M., and Thiede, J., eds., Structure and Development of the Greenland-Scotland Ridge: NATO Conference Series: New York, Plenum Press, p. 549–589.
- Miller, K.G., Fairbanks, R.G., and Mountain, G.S., 1987, Tertiary oxygen isotope synthesis, sea level history, and continental margin erosion: Paleoceanography, v. 2, p. 1–19, doi: 10.1029/PA002i001p00001.
- Miller, K.G., Wright, J.D., and Fairbanks, R.G., 1991, Unlocking the ice house: Oligocene-Miocene oxygen isotopes, eustasy, and margin erosion: Journal of Geophysical Research, v. 96, p. 6829–6848, doi: 10.1029/ 90JB02015.
- Miller, K.G., Katz, M.E., and Berggren, W.A., 1992, Cenozoic deep-sea benthic foraminifera: A tale of three turnovers, *in* Takayanagi, Y., and Saito, T., eds., Studies in Benthic Foraminifera, Proceedings of the Fourth International Symposium on Benthic Foraminifera, Sendai, 1990 (Benthos '90): Tokyo, Japan, Tokai University Press, p. 245–248.
- Miller, K.G., Kominz, M.A., Browning, J.V., Wright, J.D., Mountain, G.S., Katz, M.E., Sugarman, P.J., Cramer, B.S., Christie-Blick, N., and Pekar, S.F., 2005a, The Phanerozoic record of global sea-level change: Science, v. 310, p. 1293–1298, doi: 10.1126/science.1116412.

- Miller, K.G., Wright, J.D., and Browning, J.V., 2005b, Visions of ice sheets in a greenhouse world: Marine Geology, v. 217, p. 215–231, doi: 10.1016/ j.margeo.2005.02.007.
- Miller, K.G., Browning, J.V., Aubry, M.-P., Wade, B.S., Katz, M.E., Kulpecz, A.A., and Wright, J.D., 2008a, Eocene-Oligocene global climate and sea-level changes: St. Stephens Quarry, Alabama: Geological Society of America Bulletin, v. 120, p. 34–53, doi: 10.1130/B26105.1.
- Miller, K.G., Wright, J.D., Katz, M.E., Browning, J.V., Cramer, B.S., Wade, B.S., and Mizintseva, S.F., 2008b, A view of Antarctic ice-sheet evolution from sea-level and deep-sea isotope changes during the Late Cretaceous– Cenozoic, *in* Cooper, A.K., Barrett, P.J., Stagg, H., Storey, B., Stump, E., Wise, W., and the 10th International Symposium on Antarctic Earth Sciences team, eds., Antarctica: A Keystone in the Changing World: Proceedings of the 10th International Symposium on Antarctic Earth Sciences: Washington, D.C., National Academy of Sciences Press, p. 55–70.
- Moran, K., Backman, J., Brinkhuis, H., Clemens, S.C., Cronin, T., Dickens, G.R., Eynaud, F., Gattacceca, J., Jakobsson, M., Jordan, R.W., Kaminski, M., King, J., Koc, N., Krylov, A., Martinez, N., Matthiessen, J., McInroy, D., Moore, T.C., Onodera, J., O'Regan, M., Pälike, H., Rea, B., Rio, D., Sakamoto, T., Smith, D.C., Stein, R., St John, K., Suto, I., Suzuki, N., Takahashi, K., Watanabe, M., Yamamoto, M., Farrell, J., Frank, M., Kubik, P., Jokat, W., and Kristoffersen, Y., 2006, The Cenozoic palaeoenvironment of the Arctic Ocean: Nature, v. 441, p. 601–605, doi: 10.1038/nature04800.
- Mountain, G.S., and Miller, K.G., 1992, Seismic and geologic evidence for early Paleogene deep-water circulation in the western North Atlantic: Paleoceanography, v. 7, p. 423–439, doi: 10.1029/92PA01268.
- Müller, R.D., Sdrolias, M., Gaina, C., Steinberger, B., and Heine, C., 2008, Long-term sea-level fluctuations driven by ocean basin dynamics: Science, v. 319, p. 1357–1362, doi: 10.1126/science.1151540.
- Owens, J.P., Bybell, L.M., Paulachok, G., Ager, T.A., Gonzalez, V.M., and Sugarman, P.J., 1988, Stratigraphy of the Tertiary sediments in a 945-footdeep core hole near Mays Landing in the southeastern New Jersey coastal plain: U.S. Geological Survey Professional Paper 1484, p. 1–39.
- Pagani, M., Arthur, M.A., and Freeman, K.H., 1999, Miocene evolution of atmospheric carbon dioxide: Paleoceanography, v. 14, p. 273–292, doi: 10.1029/1999PA900006.
- Pagani, M., Zachos, J., Freeman, K.H., Bohaty, S., and Tipple, B., 2005, Marked change in atmospheric carbon dioxide concentrations during the Oligocene: Science, v. 309, p. 600–603, doi: 10.1126/science.1110063.
- Pearson, P.N., and Palmer, M.R., 2000, Atmospheric carbon dioxide concentrations over the past 60 million years: Nature, v. 406, p. 695–699, doi: 10.1038/35021000.
- Pearson, P.N., van Dongen, B.E., Nicholas, C.J., Pancost, R.D., Schouten, S., Singano, J.M., and Wade, B.S., 2007, Stable warm tropical climate through the Eocene epoch: Geology, v. 35, p. 211–214, doi: 10.1130/ G23175A.1.
- Pearson, P.N., McMillan, I., Wade, B.S., Dunkley Jones, T., Coxall, H.K., Bown, P.R., and Lear, C.H., 2008, Extinction and environmental change across the Eocene-Oligocene boundary in Tanzania: Geology, v. 36, p. 179–182, doi: 10.1130/G24308A.1.
- Pekar, S.F., Christie-Blick, N., Kominz, M.A., and Miller, K.G., 2002, Calibration between eustatic estimates from backstripping and oxygen isotopic records for the Oligocene: Geology, v. 30, p. 903–906, doi: 10.1130/0091-7613(2002)030<0903:CBEEFB>2.0.CO;2.
- Rea, D.K., and Lyle, M.W., 2005, Paleogene calcite compensation depth in the eastern subtropical Pacific; Answers and questions: Paleoceanography, v. 20, doi: 10.1029/2004PA001064.
- Robert, C., and Kennett, J.P., 1997, Antarctic continental weathering changes during Eocene-Oligocene cryosphere expansion: Clay mineral and oxygen isotope evidence: Geology, v. 25, p. 587–590, doi: 10.1130/0091-7613 (1997)025<0587:ACWCDE>2.3.CO;2.

- Savin, S.M., Douglas, R.G., and Stehli, F.G., 1975, Tertiary marine paleotemperatures: Geological Society of America Bulletin, v. 86, p. 1499–1510, doi: 10.1130/0016-7606(1975)86<1499:TMP>2.0.CO;2.
- Scher, H.D., and Martin, E.E., 2006, Timing and climatic consequences of the opening of Drake Passage: Science, v. 312, p. 428–430, doi: 10.1126/ science.1120044.
- Shackleton, N.J., and Kennett, J.P., 1975, Paleotemperature history of the Cenozoic and the initiation of Antarctic glaciation, oxygen and carbon isotope analyses in DSDP Sites 277, 279, and 281, *in* Kennett, J.P., and Houtz, R.E., et al., Initial Reports of the Deep Sea Drilling Project, Volume 29: Washington, D.C., U.S. Government Printing Office, p. 743–755.
- Shackleton, N.J., Backman, J., Zimmerman, H., Kent, D.V., Hall, M.A., Roberts, D.G., Schnitker, D., Baldauf, J.G., Desprairies, A., Homrighausen, R., Huddlestun, P., Keene, J.B., Kaltenback, A.J., Krumsiek, K.A.O., Morton, A.C., Murray, J.W., and Westberg-Smith, J., 1984, Oxygen isotope calibration of the onset of ice-rafting and history of glaciation in the North Atlantic region: Nature, v. 307, p. 620–623, doi: 10.1038/307620a0.
- St. John, K., 2008, Cenozoic ice-rafting history of the central Arctic Ocean: Terrigenous sands on the Lomonosov Ridge: Paleoceanography, v. 23, p. PA1S05, doi: 10.1029/2007PA001483.
- Thomas, E., 1992, Middle Eocene–late Oligocene bathyal benthic foraminifera (Weddell Sea): Faunal changes and implications for ocean circulation, *in* Prothero, D.R., and Berggren, W.A., eds., Late Eocene–Oligocene Climatic and Biotic Evolution: Princeton, New Jersey, Princeton University Press, p. 245–271.
- Tripati, A., Backman, J., Elderfield, H., and Ferretti, P., 2005, Eocene bipolar glaciation associated with global carbon cycle changes: Nature, v. 436, p. 341–346, doi: 10.1038/nature03874.
- Tucholke, B.E., and Mountain, G.S., 1979, Seismic stratigraphy, lithostratigraphy and paleosedimentation patterns in the North American Basin, *in* Talwani, M., Hay, W., and Ryan, W.B.F., eds., Deep Drilling Results in the Atlantic Ocean: Continental Margins and Paleoenvironment, Volume 3: Maurice Ewing Symposium Series: Washington, D.C., American Geophysical Union, p. 58–86.
- Tucholke, B.E., and Vogt, P.R., 1979, Western North Atlantic: Sedimentary evolution and aspects of tectonic history, *in* Tucholke, B.E., and Vogt, P.R., et al., eds., Initial Reports of the Deep Sea Drilling Project, Volume 43: Washington, D.C., U.S. Government Printing Office, p. 791–825.
- van Andel, T.H., 1975, Mesozoic/Cenozoic calcite compensation depth and global distribution of calcareous sediments: Earth and Planetary Science Letters, v. 26, p. 187–194, doi: 10.1016/0012-821X(75)90086-2.
- Via, R.K., and Thomas, D.J., 2006, Evolution of Atlantic thermohaline circulation: Early Oligocene onset of deep-water production in the North Atlantic: Geology, v. 34, p. 441–444.
- Wade, B.S., and Pearson, P.N., 2008, Planktonic foraminiferal turnover, diversity fluctuations and geochemical signals across the Eocene/Oligocene boundary in Tanzania: Marine Micropaleontology, v. 68, p. 244–255.
- Wright, J.D., and Miller, K.G., 1996, Control of North Atlantic Deep Water circulation by the Greenland-Scotland Ridge: Paleoceanography, v. 11, p. 157–170, doi: 10.1029/95PA03696.
- Zachos, J.C., Quinn, T.M., and Salamy, S., 1996, High resolution (10⁴ yr) deepsea foraminiferal stable isotope records of the earliest Oligocene climate transition: Paleoceanography, v. 11, p. 251–266.
- Zachos, J., Shackleton, N., Revenaugh, J., Pälike, H., and Flower, B., 2001, Climate response to orbital forcing across the Oligocene-Miocene boundary: Science, v. 292, p. 274–278, doi: 10.1126/science.1058288.
- Zanazzi, A., Kohn, J.J., MacFadden, B.J., and Terry, D.O., Jr., 2007, Large temperature drop across the Eocene-Oligocene transition in central North America: Nature, v. 445, p. 639–642, doi: 10.1038/nature05551.

MANUSCRIPT ACCEPTED BY THE SOCIETY 16 SEPTEMBER 2008